





/

RIDE





RIDE & PLAY

It's a childish chase open to possibilities and unbound imagination. The feeling never dies, it merely refines and evolves through the ages. The board bears the platform to play, a simple toy to engage one's being and body outside.

Our boards are built with fact, but colored by the personalities of those who use them.

This is the realm where we ride.

Snowboarding is youthful, yet it's not defined by age. The approach from edge to edge, from snow to air and all movement throughout follows no law.

The beauty of riding is simplicity. Pure. Authentic.


Neither designated nor designed by outsiders. It's a pursuit all our own. Remember that. It holds uncommon spunk and soul. This spirit lives inside every Slash craft. It's our purpose and pledge.

4 - 5

SLASH BY GiGi

INDEX /

A TRIBE CALLED SLASH 08 - 09





While we take great pride in crafting our boards and monitoring each one, small imperfections might slip out of the factory. Recognizing this, Slash backs all of its boards with a two-year warranty against any material and manufacturing defects.

/





ART BY

20

/



LINEHIKER

38 - 41

e

SPLASH

42 - 45





TOURING

KIDS

 SOFT GOODS-APPAREL
 54 - 55

 DISTRIBUTOR LIST
 58 - 59







/trīb/

The tribe is a distinct people dependent on snow and mountains for their livelihood. They are dedicated to the pursuit and culture of snowboarding.

8 - 9

They are a tribe of their own.

A TRIBE CALLED SLASH

| ANDY GLADER | USA | JORDON FRAGER | USA |
|------------------------|-----|-------------------|-----|
| BENJI EWENS | NZL | LIVIA MOLODYH | USA |
| BROOK FINLINSON | USA | MANUEL DIAZ | CHL |
| CASEY MITCHELL | USA | ROLI TSCHODER | AUT |
| COLLIN WHALEN | USA | SHOGO TAKAI | JPN |
| GEOFF BROWN | CAN | SIMON HOLZI | AUT |
| GIGI RÜF | AUT | STEFFI RÜF-KOHLER | AUT |
| GREG BRETZ | USA | TOMMEN BJERKNAES | NOR |
| JAY HERGERT | USA | WILL JACKWAYS | NZL |

#atribecalledslash

#slashsnow

2019/2020



Redesigned with more pop and precision, the all-new Spectrum brings a fresh outlook to familiar terrain. We beefed up the board's chassis by adding positive camber for more refined control and ollie juice.

The board still retains its soft, feel-good flex that makes it playful, easy to press, butter and jib, but now it has more power on tap. Part of that new energy reserve also comes from the Carbonbon layup of carbon fiber stringers underfoot. These stringers boost your ollies and edge control, offering a lively feel around the bindings.

#slashspectrum

#slashsnow

URBAN / PARK

/

SMILODON RESPECTRUM

At the heart of the board is a Pop wood core filled with premium poplar for a consistent flex and a backbone of beech stringers from tip to tail. It's packaged in a freestyle true-twin shape that'll change the way you look at terrain.



201 X X CARBONBON

° ₽ BI-AX FIBERGLASS

POP WOODCORE

* TRI-AX FIBERGLASS

; SINTERED BASE 4800

BELT FINISH

PROGRESSIVE SIDECUT

® •0()))0> IMPACT DAMPENING

FACTORY WAXED

 \heartsuit

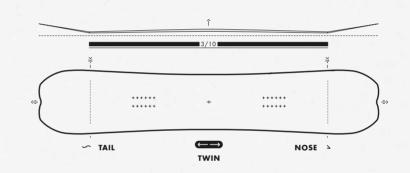
10

RESPONSIVE



148 151 153w 154 157

CAMBER /



SPECS /

| SIZE [cm] | 148 | 151 | 153W | 154 | 157 |
|-----------------------|-----------|-----------|-----------|-----------|-----------|
| NOSE LENGHT [mm] | 205 | 205 | 205 | 210 | 215 |
| RUNNING LENGHT [mm] | 1070 | 1120 | 1120 | 1120 | 1140 |
| TAIL LENGHT [mm] | 205 | 205 | 205 | 210 | 215 |
| NOSE WIDTH [mm] | 287 | 290 | 300 | 293 | 295 |
| WAIST WIDTH [mm] | 247 | 249 | 259 | 252 | 254 |
| WAIST WIDTH [inch] | 9,7 | 9,8 | 10,2 | 9,9 | 10,0 |
| TAIL WIDTH [mm] | 287 | 290 | 300 | 293 | 295 |
| SIDECUT RADIUS [m] | 7,5 | 7,7 | 8,0 | 8,0 | 8,3 |
| MIN/MAX STANCE [CM] | 49/61 | 49/61 | 51/63 | 51/63 | 54/66 |
| MIN/MAX STANCE [INCH] | 19.3/24.1 | 19.3/24.1 | 20.1/24.8 | 20.1/24.8 | 21.3/26.0 |
| SETBACK [mm] | 0 | 0 | 0 | 0 | 0 |
| SETBACK [inch] | 0 | 0 | 0 | 0 | 0 |
| INSERTS [#] | 6×2 | 6x2 | 6x2 | 6x2 | 6x2 |

URBAN / PARK

SOFT 1

3

4

5

6

7

8

9



1

GIGI RÜF

ENTER EUPHORIA

A PLAYFUL BOARD FOR ALL

The twin tip shape and progressive sidecut deliver consistent drive whether riding regular or switch. Its Camrock profile puts the stability and control of positive camber between the feet and rocker rise in the tips for flexed presses, butters and less edge catch.

The core is built using poplar wood with beech hardwood stringers along the inserts for better binding power transfer, and added spruce strips increase control and maximize pop. Step aboard and enter the new realm.

#slashhappyplace

#slashsnow

The Happy Place was conceived as an easy-to-ride, fun-frothing, playful park board for all riders. Its easy riding medium flex stems from a bi-axial fiberglass layup that's enhanced by Sweet Spots carbon fiber stringers laid from the bindings to the contact points to enhance edge control and amplify ollies.





SWEET SPOT BI-AX FIBERGLASS POP WOODCORE TRI-AX FIBERGLASS SINTERED BASE 7000 BELT FINISH PROGRESSIVE SIDECUT IMPACT DAMPENING

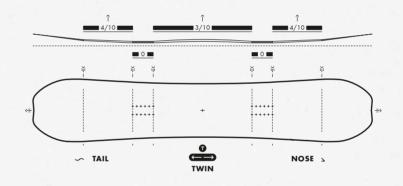
 \heartsuit

RESPONSIVE



146 149 152 154 155w 156 158 159w

CAMROCK /



SPECS /

| SIZE [cm] | 146 | 149 | 152 | 154 | 155w | 156 | 158 | 159w |
|-----------------------|-----------|-----------|-----------|-----------|-----------|-----------|-----------|-----------|
| NOSE LENGHT [mm] | 195 | 195 | 210 | 210 | 205 | 220 | 210 | 205 |
| RUNNING LENGHT [mm] | 1070 | 1100 | 1100 | 1120 | 1140 | 1120 | 1160 | 1180 |
| TAIL LENGHT [mm] | 195 | 195 | 210 | 210 | 205 | 220 | 210 | 205 |
| NOSE WIDTH [mm] | 282 | 286 | 290 | 292 | 297 | 294 | 295 | 302 |
| WAIST WIDTH [mm] | 243 | 247 | 249 | 251 | 257 | 253 | 253 | 260 |
| WAIST WIDTH [inch] | 9,6 | 9,7 | 9,8 | 9,9 | 10,1 | 10,0 | 10,0 | 10,2 |
| TAIL WIDTH [mm] | 282 | 286 | 290 | 292 | 297 | 294 | 295 | 302 |
| SIDECUT RADIUS [m] | 6,8 | 7,0 | 7,0 | 7,2 | 7,7 | 7,4 | 7,6 | 7,9 |
| MIN/MAX STANCE [CM] | 48/60 | 48/60 | 50/62 | 50/62 | 52/64 | 52/64 | 52/64 | 54/66 |
| MIN/MAX STANCE [INCH] | 18.9/23.6 | 18.9/23.6 | 19.7/24.4 | 19.7/24.4 | 20.5/25.2 | 20.5/25.2 | 20.5/25.2 | 21.3/26.0 |
| SETBACK [mm] | 0 | 0 | 0 | 0 | 0 | 0 | 0 | 0 |
| SETBACK [inch] | 0 | 0 | 0 | 0 | 0 | 0 | 0 | 0 |
| INSERTS [#] | 6x2 |

2019/2020

FLIP FLOP BASE

16 - 17





THROUGH STORM AND SQUALL

SLIGHTLY SETBACK AND SUITED FOR STEEPS AND STORMS

#slashbrainstorm

#slashsnow

Ready to brave even the biggest of squalls and the sloppiest of chop. The Brainstorm is a highly versatile, maneuverable, and capable directional twin for charging a bevy of conditions and terrain. Its blend of tri-axial and bi-axial fiberglass cloaks the core with a fluid flex and beneath the surface lies a Buried Treasure blend of carbon fiber, Kevlar and basalt stringers underfoot for lightning-like response whether it's a simple slash, or hefty snap off of the lip.

The complex Forever Core is composed of four distinct woods (paulownia, spruce, beech and poplar) for a dynamic, durable and ultra lightweight build.

The subtle Traction Bump mid-sidecut provides extra grip in firm snow and the setback camber profile offers rocker lift in the nose for shoveling through crust, chop and fresh slop.



7

8

9

6



 \heartsuit

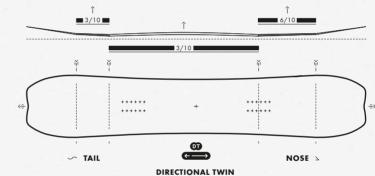
10

RESPONSIVE



151 157 159w | 154 160 163w

BACKSEAT CAMROCK /



SPECS /

| 151 | 154 | 157 | 159w | 160 | 163w |
|-----------|---|---|---|--|--|
| 195 | 200 | 205 | 205 | 200 | 205 |
| 1120 | 1140 | 1160 | 1180 | 1200 | 1220 |
| 195 | 200 | 205 | 205 | 200 | 205 |
| 284 | 286 | 289 | 298 | 292 | 304 |
| 247 | 248 | 250 | 259 | 252 | 263 |
| 9,7 | 9,8 | 9,8 | 10,2 | 9,9 | 10,4 |
| 284 | 286 | 289 | 298 | 292 | 304 |
| 7,9 | 8,0 | 8,1 | 8,1 | 8,3 | 8,3 |
| 50/62 | 52/64 | 52/64 | 52/64 | 52/64 | 54/66 |
| 19.7/24.4 | 20.5/25.2 | 20.5/25.2 | 20.5/25.2 | 20.5/25.2 | 21.3/26.0 |
| 15 | 15 | 15 | 15 | 15 | 15 |
| 0,6 | 0,6 | 0,6 | 0,6 | 0,6 | 0,6 |
| 6×2 | 6x2 | 6x2 | 6x2 | 6x2 | 6x2 |
| | 195 1120 195 284 247 9,7 284 7,9 50/62 19.7/24.4 15 0,6 | 195 200 1120 1140 195 200 284 286 247 248 9,7 9,8 284 286 7,9 8,0 50/62 52/64 19.7/24.4 20.5/25.2 15 15 0,6 0,6 | 195 200 205 1120 1140 1160 195 200 205 284 286 289 247 248 250 9,7 9,8 9,8 284 286 289 7,9 8,0 8,1 50/62 52/64 52/64 19.7/24.4 20.5/25.2 20.5/25.2 15 15 15 0,6 0,6 0,6 | 195 200 205 205 1120 1140 1160 1180 195 200 205 205 284 286 289 298 247 248 250 259 9,7 9,8 9,8 10,2 284 286 289 298 7,9 8,0 8,1 8,1 50/62 52/64 52/64 52/64 19.7/24.4 20.5/25.2 20.5/25.2 20.5/25.2 15 15 15 15 0,6 0,6 0,6 0,6 | 195 200 205 205 200 1120 1140 1160 1180 1200 195 200 205 205 200 284 286 289 298 292 247 248 250 259 252 9,7 9,8 9,8 10,2 9,9 284 286 289 298 292 7,7 9,8 9,8 10,2 9,9 284 286 289 298 292 7,9 8,0 8,1 8,1 8,3 50/62 52/64 52/64 52/64 52/64 19.7/24.4 20.5/25.2 20.5/25.2 20.5/25.2 20.5/25.2 15 15 15 15 15 15 0,6 0,6 0,6 0,6 0,6 0,6 |

SOFT

1

2

3

4

5

MOUNTAIN

FREESTYLE / ALL



ATV





THE ORIGINAL SLASH CRAFT

THE FOREVER WOOD CORE IS **FLYWEIGHT AND FLIGHT READY**

#slashatv

#slashsnow

ATV

CLEAR VISION

/

RIDE & PLAY 2019/2020 This is the original Slash craft–a flyweight, reactive and mighty directional twin. It has a positive camber profile for stout ollies and pure carves.

The Forever Core consists of a hybrid mix of high-end woods (paulownia, spruce, beech and poplar) for a tough, lightweight and attuned feel. Its outer shell of Reactive Flex fiberglass not only delivers robust pop lengthwise, but also adds a dynamic flex from heel to toe for more bite in carves and better torsional steering.

The Buried Treasure blend of carbon fiber, Kevlar and basalt additives underfoot extend towards the edges and tips to propel response and rebound, while also allowing for a thinner core without sacrificing strength. Its deep sidecut generates swift slashes and the subtle traction bump bites through rough snow.

The launch sequence is loaded. The coordinates are set. This is the spaceship for now.



ATV





Çi B SINTERED HD BASE 9000

DIAMOND STONE FINISH

PROGRESSIVE SIDECUT

ULTIMATE TRACTION

FACTORY WAXED

 \heartsuit

10

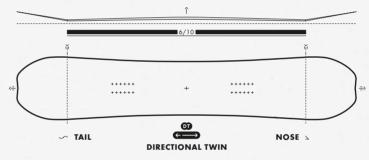
9

RESPONSIVE



151 154 155w 156 158 159w 161 163w

CAMBER /



SPECS /

| SIZE [cm] | 151 | 154 | 155w | 156 | 158 | 159w | 161 | 163w |
|-----------------------|-----------|-----------|-----------|-----------|-----------|-----------|-----------|-----------|
| NOSE LENGHT [mm] | 205 | 210 | 205 | 220 | 210 | 205 | 205 | 205 |
| RUNNING LENGHT [mm] | 1100 | 1120 | 1140 | 1120 | 1160 | 1180 | 1200 | 1220 |
| TAIL LENGHT [mm] | 205 | 210 | 205 | 220 | 210 | 205 | 205 | 205 |
| NOSE WIDTH [mm] | 290 | 292 | 297 | 294 | 295 | 302 | 297 | 307 |
| WAIST WIDTH [mm] | 249 | 251 | 257 | 253 | 253 | 260 | 255 | 263 |
| WAIST WIDTH [inch] | 9,8 | 9,9 | 10,1 | 10,0 | 10,0 | 10,2 | 10,0 | 10,4 |
| TAIL WIDTH [mm] | 290 | 292 | 297 | 294 | 295 | 302 | 297 | 307 |
| SIDECUT RADIUS [m] | 7,0 | 7,2 | 7,7 | 7,4 | 7,6 | 7,9 | 7,8 | 8,1 |
| MIN/MAX STANCE [CM] | 50/62 | 50/62 | 52/64 | 52/64 | 52/64 | 54/66 | 52/64 | 54/66 |
| MIN/MAX STANCE [INCH] | 19.7/24.4 | 19.7/24.4 | 20.5/25.2 | 20.5/25.2 | 20.5/25.2 | 21.3/26.0 | 20.5/25.2 | 21.3/26.0 |
| SETBACK [mm] | 13 | 13 | 13 | 13 | 13 | 13 | 13 | 13 |
| SETBACK [inch] | 0,5 | 0,5 | 0,5 | 0,5 | 0,5 | 0,5 | 0,5 | 0,5 |
| INSERTS [#] | 6x2 |



INTERACTIVE DUALITY BETWEEN THE FRONT AND REAR FOOT

#slashaurora

#slashsnow

AURORA

FAR OUT

/

SWIFT BLACK SLASH

Like an aurora's light emitting across the dark skies this Aurora is a swift black slash across the snow's clean white surface. It's an independent-flexing, futuristic whip made for aggressive riders who seek ultimate response and control.

The chassis begins with our lightest core crafted from select paulownia wood and bamboo stringers, with added strips of ash wood along the inserts and edges to bolster strength and edge hold. It's encapsulated in spacecraft-grade bi-axial carbon fiber and tri-axial fiberglass for superior spring.

The dual camber design places a separate camber profile under each foot, which act independently since the core also has precise Knockout milling between the inserts. Combined with the directional Redline sidecut, the entire system works like a gas pedal underfoot for speed, ollies, swift slashes and razor sharp control.

MOUNTAIN



∎1/10∎

155

225

1100

225

287

250

9,8

287

8.1-6.5*

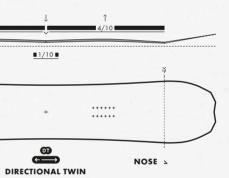
52/64

15


0,6

6x2

20.5/25.2



| | 158 | 162 |
|-----|------------|-----------|
| | 211 | 231 |
| | 1160 | 1160 |
| | 211 | 231 |
| | 290 | 295 |
| | 253 | 257 |
| | 10,0 | 10,1 |
| | 290 | 295 |
| | 8.5 - 6.9* | 8.7-7.1* |
| | 52/64 | 52/64 |
| 1.1 | 20.5/25.2 | 20.5/25.2 |
| 1.1 | 15 | 15 |
| | 0,6 | 0,6 |
| | 6x2 | 6x2 |



MANUEL DIAZ

ÎT

KATE ZESSEL

KATE ZESSEL

GiGi RÜF

FREERIDE QUIVER LINE

ALL STYLES, ALL TERRAIN, ALL TIME.

The crisp Freeride Quiver line introduces three different boards with distinct rides, yet one common purpose: to crush pow.

Each deck in the collection features a Backseat Camrock camber profile and set back shape to let you steer from the rear and plow through fresh snow. They all have larger noses for ample float and their subtle rocker from the front binding forward makes it easy to keep the tips up. Their tail's mild swallowtail shape and slight rocker naturally sinks for an easier, more balanced riding position in steep and deep terrain.

From all out pinning it to soulful carves and sidehits each board offers a unique experience.

Which one will you choose?





#slashfloater

#slashstraight

#slashsnow

1





#slashportal

POWDER

ALL MOUNTAIN





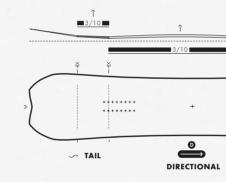
 \heartsuit

RESPONSIVE



153 157 161

BACKSEAT CAMROCK /



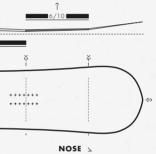
SPECS /

| SIZE [cm] | 153 | 157 | 161 |
|-----------------------|---------|---------|---------|
| NOSE LENGHT [mm] | 220 | 220 | 225 |
| RUNNING LENGHT [mm] | 1110 | 1150 | 1180 |
| TAIL LENGHT [mm] | 200 | 200 | 205 |
| NOSE WIDTH [mm] | 300 | 306 | 311 |
| WAIST WIDTH [mm] | 256 | 260 | 264 |
| WAIST WIDTH [inch] | 10,1 | 10,2 | 10,4 |
| TAIL WIDTH [mm] | 296 | 302 | 307 |
| SIDECUT RADIUS [m] | 7,8 | 8,0 | 8,2 |
| MIN/MAX STANCE [CM] | 50/66 | 50/66 | 50/66 |
| MIN/MAX STANCE [INCH] | 19,7/25 | 19,7/25 | 19,7/25 |
| SETBACK [mm] | 20 | 20 | 20 |
| SETBACK [inch] | 0,8 | 0,8 | 0,8 |
| INSERTS [#] | 7x2 | 7x2 | 7x2 |
| | | | |

2019/2020



FLIP FLOP BASE





LANDING Strip ** TRI-AX FIBERGLASS

4

â

∞ ■ FOREVER WOODCORE

• # BI-AX FIBERGLASS

SINTERED HD BASE 9000

♥* DIAMOND STONE FINISH

PROGRESSIVE SIDECUT ジ

ULTIMATE TRACTION UTB

FACTORY WAXED

 \heartsuit

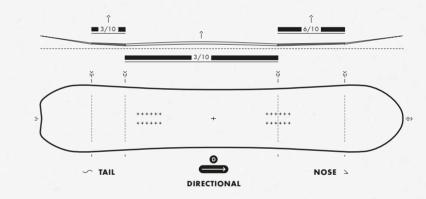
10

RESPONSIVE



156 159 159w 161 163

BACKSEAT CAMROCK /



SPECS /

| SIZE [cm] | 156 | 159 | 159w | 161 | 163 |
|-----------------------|-----------|-----------|-----------|-----------|-----------|
| NOSE LENGHT [mm] | 220 | 225 | 225 | 220 | 230 |
| RUNNING LENGHT [mm] | 114 | 1160 | 1160 | 1200 | 1200 |
| TAIL LENGHT [mm] | 200 | 205 | 205 | 190 | 200 |
| NOSE WIDTH [mm] | 288 | 290 | 299 | 294 | 297 |
| WAIST WIDTH [mm] | 249 | 251 | 261 | 254 | 256 |
| WAIST WIDTH [inch] | 9,8 | 9,9 | 10,3 | 10 | 10,1 |
| TAIL WIDTH [mm] | 288 | 290 | 299 | 294 | 296 |
| SIDECUT RADIUS [m] | 7,9 | 8,2 | 8,3 | 8,3 | 8,4 |
| MIN/MAX STANCE [CM] | 50/62 | 52/64 | 54/66 | 52/64 | 52/64 |
| MIN/MAX STANCE [INCH] | 19.7/24.4 | 20.5/25.2 | 21.3/26.0 | 20.5/25.2 | 20.5/25.2 |
| SETBACK [mm] | 20 | 20 | 20 | 20 | 20 |
| SETBACK [inch] | 0,8 | 0,8 | 0,8 | 0,8 | 0,8 |
| INSERTS [#] | 6x2 | 6x2 | 6×2 | 6×2 | 6x2 |





FLIP FLOP BASE

POWDER

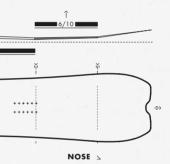


2019/2020

/



THE FREESTYLE POWDER PLOW



| 154 | 159 |
|-----------|-----------|
| 193 | 199 |
| 1203 | 1236 |
| 150 | 154 |
| 312 | 321 |
| 255 | 262 |
| 10 | 10,3 |
| 290 | 298 |
| 7,2 | 7,4 |
| 52/64 | 52/64 |
| 20.5/25.2 | 20.5/25.2 |
| 50 | 30 |
| 2 | 1,2 |
| 6x2 | 6x2 |





NO VALLEY TOO LOW, NO MOUNTAIN TOO HIGH

The Linehiker is based on our versatile and award-winning Brainstorm model, but tweaked for touring. To aid the split Linehiker has two tip-to-tail Landing Strips of carbon fiber and Kevlar additives for power and stability whether the board is split or solid. Its ice-slicing Traction Bump edges are dual purpose: providing supreme grip when arcing turns and added bite on technical skin tracks.

The setback camber profile puts the rider in the backseat for increased speed, float and landings in pow, while still maintaining balance when skinning.

The finely tuned four-wood (paulownia, spruce, beech and poplar) Forever Core is lively, light and powerful, too. With trusted Union hardware and a standard split mounting pattern it's ready for even the furthest line-mining missions.

#slashlinehiker

SUPREME GRIP FOR RAILING TURNS

AND ADDED BITE ON SKIN TRACKS

#slashsnow

SLASH BY GiGi

FOURING

RIDE & PLAY 2019/2020 /

From bottom to top as two and top to bottom as one the Linehiker propels human-powered adventures without fail.

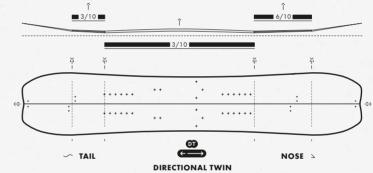
TOURING





159w 162w

BACKSEAT CAMROCK /




SPECS /

| SIZE [cm] | 159w | 162w |
|-----------------------|---------------|---------------|
| NOSE LENGHT [mm] | 205 | 205 |
| RUNNING LENGHT [mm] | 1180 | 1210 |
| TAIL LENGHT [mm] | 205 | 205 |
| NOSE WIDTH [mm] | 298 | 304 |
| WAIST WIDTH [mm] | 259 | 263 |
| WAIST WIDTH [inch] | 10,2 | 10,4 |
| TAIL WIDTH [mm] | 298 | 304 |
| SIDECUT RADIUS [m] | 8,1 | 8,3 |
| MIN/MAX STANCE [CM] | 52/64 | 54/66 |
| MIN/MAX STANCE [INCH] | 20.5/25.2 | 21.3/26.0 |
| SETBACK [mm] | 20 | 20 |
| SETBACK [inch] | 0,8 | 0,8 |
| INSERTS [#] | Split Inserts | Split Inserts |
| | | |

/

2019/2020

40 - 41



#slashsplash

#slashsnow

/

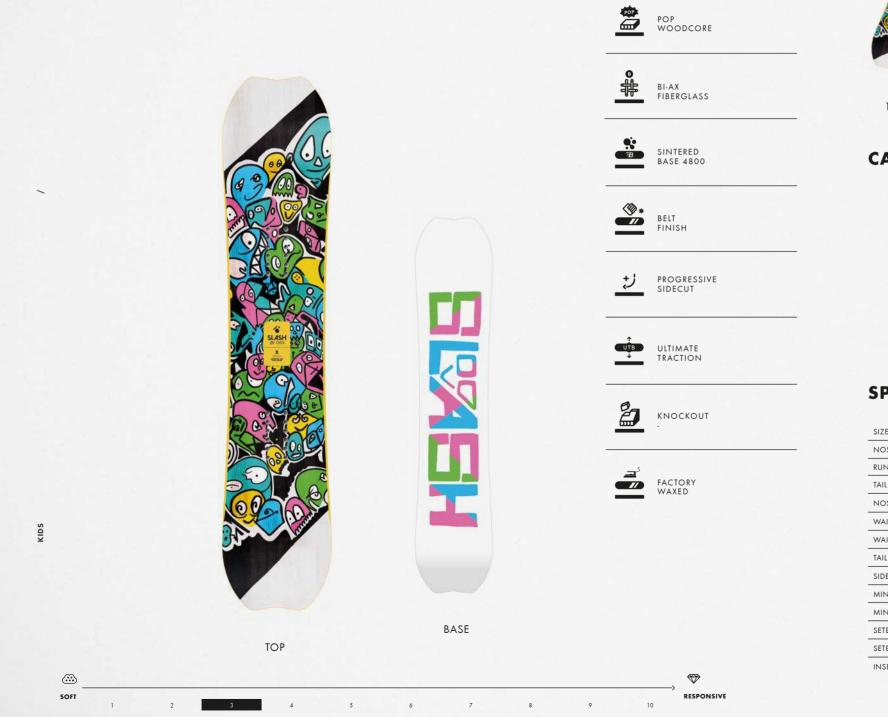
/

AN EASY RIDING RIP STICK

Youth are the seeds of all snowboarding and turning is the root of all their riding. With a Splash of water and light their turns can take hold. With a soft and simple flex the Splash helps initiate easy arcs and encourages proper foot control. Its mid-sidecut Traction Bump maintains edge hold from first turns to fast fall line riding.

The twin tip shape offers a bed where freestyle moves can grow, and its rockered tips reduce edge-catch.

The Splash's durable, maintenance-free base and tough wood core can take on seasons to come, too. Planted atop this board younger riders will thrive.



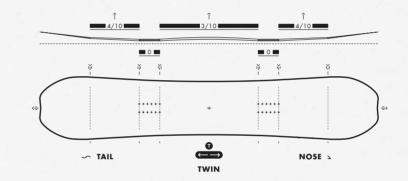
• ₽

BI-AX FIBERGLASS



110 120

CAMROCK /



SPECS /

| SIZE [cm] | 110 | 120 |
|-----------------------|-----------|-----------|
| NOSE LENGHT [mm] | 166 | 192 |
| RUNNING LENGHT [mm] | 767 | 816 |
| TAIL LENGHT [mm] | 166 | 192 |
| NOSE WIDTH [mm] | 245 | 250 |
| WAIST WIDTH [mm] | 217 | 221 |
| WAIST WIDTH [inch] | 8,5 | 8,7 |
| TAIL WIDTH [mm] | 245 | 250 |
| SIDECUT RADIUS [m] | 5,0 | 6,0 |
| MIN/MAX STANCE [CM] | 32/40 | 32/40 |
| MIN/MAX STANCE [INCH] | 12.6/15.7 | 12.6/15.7 |
| SETBACK [mm] | 0 | 0 |
| SETBACK [inch] | 0 | 0 |
| INSERTS [#] | 5x2 | 5x2 |
| | | |

/

2019/2020





SLASH INGREDIENTS /

/

SLASH BY GIGI



LIGHTWEIGHT WOODCORE AURORA / PORTAL / LINEHIKER

Crafted with light density paulownia and bamboo stringers for superior strength and minimal heft then strengthened with ash along the inserts for power transfer and along the sidewalls for better on-edge stability. This is the lightest, most complex core we create.



Carbon weighs less than traditional fiberglass and it has a higher load capacity and stronger tensile strength that's less susceptible to delamination, too. All of this translates into a snowboard that's lighter, snappier and more powerful than anything else on the market.



FOREVER WOODCORE ATV / BRAINSTORM / STRAIGHT FLOATER / LINEHIKER

Constructed from four different lightweight wood species-paulownia, spruce, beech and poplar-for a premium core that offers a highly tuned and dynamic

feel. It's flyweight, durable, filled with pop and highly



TRIAX FIBERGLASS

ATV / SPECTRUM / HAPPY PLACE BRAINSTORM / LINEHIKER / QUIVER AURORA

Triax fiberglass is the time-tested classic. It features a three-way weave of premium fibers with strands running at 45-degree angles. It provides superior pop, consistent torsional flex, and more overall response.

67

reactive.

POP WOODCORE SPECTRUM / HAPPY PLACE / SPLASH

Arranged with premium strips of poplar for a lightweight and smooth flex with added beech hardwood stringers tip to tail through the inserts for power transfer and durability.



BIAX FIBERGLASS

SPECTRUM / HAPPY PLACE BRAINSTORM / QUIVER / LINEHIKER SPLASH

Biax fiberglass is a two-way weave of fiberglass with strands running every 90-degrees. It's more forgiving, easier to flex and and highly versatile for all terrain types.



KNOCK OUT

AURORA / SPLASH

This is our custom method of core milling that's highly visible on the Aurora. Using a CNC machine we precisely carve out material between the bindings. This makes the core lighter and the sidewall thinner to promote independent flex. The board has a more intimate feel and gives you better edge control.



This is our ultimate truss of carbon, Kevlar and basalt fibers. The effects are lightness because the connecting strength of fiber allows us to slim the cores thickness. With our strategic placement this gives certain liveliness to the board by adding response to the tips and leaving torsional softness between the feet.

(X X

SWEET SPOT HAPPY PLACE / PORTAL

Two carbon fiber stringers stretching outward from the inserts to the contact points in both the tip and the tail. Like prongs sticking outward these additives feel out rough terrain, promote pop, generate stronger edge hold and create a more playful ride.

RIDE & PLAY

2019/2020



Pure carbon fiber slabs placed in a cross pattern under the inserts between the base and the core to enhance responsiveness, pop, torsional stiffness and amplify foot movement.



LANDING STRIP STRAIGHT / FLOATER LINEHIKER / AURORA

Strips of Kevlar and carbon fiber placed from the inserts to the tips in the nose and tail to support landings and reduce washouts. This design also helps dampen high-speed chatter, offer stability at speed and load up potent ollies.



ULTIMATE TRACTION

SPECTRUM / HAPPY PLACE / BRAIN-STORM / ATV / STRAIGHT / FLOATER LINEHIKER / AURORA / SPLASH

This small counter radius (bump) placed in the middle of the board's sidecut improves edge hold without creating drag or strange edge grip. It adds extra bite on ice and turns regular turns into confident carves.



This multi radii directional sidecut is deeper at the tail end for explosive turns. Combined with the Aurora's dual camber and flex design it allows the rider to accelerate swiftly when pointed forward with weight on the front foot. At the same time it allows the back foot to maintain control and steering.



IMPACT DAMPENING

SPECTRUM / HAPPY PLACE / BRAIN-STORM / ATV / QUIVER / LINEHIKER AURORA / SPLASH

This small counter radius (bump) placed in the middle of the board's sidecut improves edge hold without creating drag or strange edge grip. It adds extra bite on ice and turns regular turns into confident carves.



A predictable and powerful sidecut with a single radius that makes for consistent turns. It's ideal for intermediate and advanced riders who already know how to carve a turn, like to ride fast, and desire strong edge hold.



EDGES

SPECTRUM / HAPPY PLACE / BRAIN-STORM / ATV / QUIVER / LINEHIKER AURORA / SPLASH

We build our edges with 35% more steel content than the average. They are simply stronger and more durable than the alternative.



SLICK TIP PROFILE

This reduces the core and sidewall thickness at the tips for a board with lighter swing weight, better dampening properties and provides a unique feel in turn transitions.



An extra set of inserts set way back for those super deep days.

PROGRESSIVE SIDECUT



SPECTRUM / HAPPY PLACE / BRAIN-STORM /ATV / STRAIGHT / LINEHIKER AURORA / SPLASH

Our progressive sidecut design blends many radii and smooth contact points for buttery smooth turn initiation, edge-to-edge transition and edge hold. It's different for each model and matches the sidecut to the board's specific camber profile.



TIP PROTECTORS SPECTRUM / HAPPY PLACE / BRAIN-STORM / ATV / QUIVER / LINEHIKER AURORA / SPLASH

Thin, light and surprisingly strong aluminum protectors that cap the base and edge at the tip and tail to protect the board from impacts.







SPECTRUM / ATV

A tried and true camber profile that offers a precise feel, predictable turns, solid edge hold, suspension and powerful pop. Traditional camber distributes weight evenly and offers a progressive flex pattern.

The Backseat CamRock design places rocker in the nose and a slight amount in the tail with positive camber in between. This setback design delivers camber stability and control between the feet and in the tail, with the added float and maneuverability of the rockered nose.

2019/2020



This design features two subtle camber zones underfoot with a pivot point between the feet. The camber zones make it precise by preserving the traditional camber contact points, but the pivot point makes it easier to turn.



CamRock features a loaded camber section between the feet with a small flat section underfoot and rockered tips. The camber section maintains stability between the feet, while the flat areas underfoot let you load up ollies and the rockered tips offer forgiveness. This creates a very playful, easy turning board.



SLASH BY GiGi



Extruded low-density running base material accepts wax well and absorbs blunt shocks extra.



SINTERED BASE 7000 HAPPY PLACE / BRAINSTORM linehiker

This sintered base is fast, durable and requires less waxing. We believe in using the best possible materials and refrain from using cheaper, low-density extruded material our boards.



WAX

SPECTRUM / HAPPY PLACE / BRAIN-STORM / ATV / QUIVER / LINEHIKER AURORA / SPLASH

All Slash boards are factory waxed with OneBallJay wax and ready to shred straight out of the wrapper.



High performance ultra high molecular sintered race base with the additon of graphite. Premium base material with the best gliding charactersitics and optimal durabilty.



We add a slight diamond-structured stone grind to the base to maximize glide and optimize durability. It eliminates the slow, suction cup feel that comes with one-dimensional base finishes.



KICK STAND

SPECTRUM / HAPPY PLACE / BRAIN-STORM / ATV / QUIVER / LINEHIKER AURORA / SPLASH

Our Identity shape saves material and weight and also stands up without tipping over like rounded boards do!



B SINTERED HD BASE 9900

ATV / AURORA / STRAIGHT / FLOATER

The fastest and hardest sintered base on the market. It provides the most impact resistant surface available and its high-density molecular structure holds wax longer for sustained speeds.



/

BELT FINISH HAPPY PLACE / BRAINSTORM LINEHIKER / SPLASH

The belt finish gets your base optimized before it's fully waxed.



WE STAND BY OUR BOARDS

SPECTRUM / HAPPY PLACE / BRAINSTORM / ATV QUIVER / LINEHIKER AURORA / SPLASH

While we take great pride in crafting our boards and monitoring each one, small imperfections might slip out of the factory. Recognizing this, Slash backs all of its boards with a two-year warranty against any material and manufacturing defects.

2019/2020

SLASH BY GiGi

SOFT GOODS - APPAREL /

INDEX

BLACK





POM BLACK

/



| CREW SHIRT | DRI |
|------------|------|
| BLACK | BLAC |





IP SIDEWAYS SHIRT

ACK

SLASH BY GG

LINE UP /



INSERTS [#] 6x2 6x2 6x2 6x2 6x2 SETBACK [inch] 0,0 0,0 0,0 0,0 0,0 0,5 0,5 0,5 0,5 SETBACK [mm] 15 15 15 15 13 13 13 19.7/24.4 19.7/24.4 20.5/25.2 20.5/25.2 20.5/25.2 20.5/25.2 21.3/26.0 19.3/24.1 19.3/24.1 20.1/24.8 20.1/24.8 21.3/26.0 18.9/23.6 18.9/23.6 19.7/24.4 19.7/24.4 19.7/24.5 20.5/25.2 Min/Max STANCE [inch] 19.7/24.4 20.5/25.2 20.5/25.2 20.5/25.2 20.5/25.2 20.5/25.2 21.3/26.0 Min/Max STANCE [cm] 50/62 50/62 52/64 52/64 52/64 49/61 49/61 51/63 51/63 54/66 48/60 50/62 52/64 52/64 52/64 52/64 50/62 52/64 52/64 52/64 52/64 SIDECUT RADIUS [m] 7,5 7,7 8,0 8,0 8,3 7,9 8,1 8,3 8,3 7,0 7,7 7,6 7,9 TAIL WIDTH [mm] 287 290 300 293 293 282 296 292 292 294 295 302 284 286 286 289 298 292 304 304 290 292 294 295 302 WAIST WIDTH [inch] 9,7 9,8 9,9 10,0 9,6 9,7 9,9 10,1 10,0 10,0 10,0 9,7 9,8 9,9 9,9 10,4 9,8 9,9 10,1 10,0 10,0 WAIST WIDTH [mm] 247 259 252 252 252 243 247 251 253 253 253 253 253 249 251 257 253 253 253 247 248 250 259 252 252 253 263 NOSE WIDTH [mm] 287 290 300 293 293 282 286 290 297 297 297 295 302 284 286 289 298 292 304 290 292 294 295 302 TAIL LENGHT [mm] 205 210 2205 220 210 205 195 195 210 210 2205 220 2205 205 195 200 205 205 205 205 205 205 205 210 215 LENGHT [mm] 1070 1120 1120 1120 1070 1100 1120 1140 1120 1150 1120 1140 1160 1180 1200 11100 11120 11140 11120 11160 NOSE LENGHT [mm] 195 195 210 210 2205 2205 2205 2205 2205 205 210 205 220 210 210 205 205 205 205 210 215 195 200 205 205 205 205 151 154 157 159W 160 163W 146 149 152 155W 156 158 151 154 155W 156 158 158 148 151 153W 154 157 SIZE [cm] HAPPY PLACE **RAINSTORM PECTRUM** BOARD ATV

RECAP OF SPECS /

RIDE & PLAY

2019/2020

/

| | W601 | 502 | 1180 | C 07 | 302 | 7 00 | 10,2 | 30.2 | ×'/ | 00/00 | 21.3/20.0 | 2 | c,0 | 7.XQ |
|----------|------|-----|-------|------|-----|-------|------|------|------------|-------|-----------|----|-----|---------------|
| | 161 | 205 | 1 200 | 205 | 297 | 255 | 10,0 | 297 | 7,8 | 52/64 | 20.5/25.2 | 13 | 0,5 | 6×2 |
| | 163W | 205 | 1220 | 205 | 307 | 2 6 3 | 10,4 | 307 | 8,1 | 54/66 | 21.3/26.0 | 13 | 0,5 | 6×2 |
| | | | | | | | | | | | | | | |
| | 155 | 225 | 1100 | 225 | 287 | 250 | 9,8 | 287 | 8.1-6.5 * | 52/64 | 20.5/25.2 | 15 | 0,6 | 6×2 |
| AURORA | 158 | 211 | 1160 | 211 | 290 | 253 | 10,0 | 290 | 8.5 - 6.9* | 52/64 | 20.5/25.2 | 15 | 0,6 | 6x2 |
| | 162 | 231 | 1160 | 231 | 295 | 257 | 10,1 | 295 | 8.7.7.1 * | 52/64 | 20.5/25.2 | 15 | 0,6 | 6×2 |
| | 153 | 220 | 1110 | 200 | 300 | 256 | 10,1 | 296 | 7,8 | 50/66 | 19,7/25 | 20 | 0,8 | 7×2 |
| FLOATER | 157 | 220 | 1150 | 200 | 306 | 2 60 | 10,2 | 302 | 8,0 | 50/66 | 19,7/25 | 20 | 0,8 | 7×2 |
| | 161 | 225 | 1180 | 205 | 311 | 264 | 10,4 | 307 | 8,2 | 50/66 | 19,7/25 | 20 | 0,8 | 7×2 |
| | 156 | 220 | 114 | 200 | 288 | 2.49 | 9,8 | 288 | 7,9 | 50/62 | 19.7/24.4 | 20 | 0,8 | 6x2 |
| | 159 | 225 | 1160 | 205 | 290 | 251 | 9,9 | 290 | 8,2 | 52/64 | 20.5/25.2 | 20 | 0,8 | 6x2 |
| STRAIGHT | 159W | 225 | 1160 | 205 | 299 | 261 | 10,3 | 299 | 8,3 | 54/66 | 21.3/26.0 | 20 | 0,8 | 6×2 |
| | 161 | 220 | 1200 | 190 | 294 | 254 | 10 | 294 | 8,3 | 52/64 | 20.5/25.2 | 20 | 0,8 | 6x2 |
| | 163 | 230 | 1200 | 200 | 297 | 256 | 10,1 | 296 | 8,4 | 52/64 | 20.5/25.2 | 20 | 0,8 | 6×2 |
| 1 LUCO | 154 | 193 | 1 203 | 150 | 312 | 255 | 10 | 290 | 7,2 | 50/62 | 20.5/25.2 | 50 | 2 | 6x2 |
| PORIAL | 159 | 199 | 1236 | 154 | 321 | 262 | 10,3 | 298 | 7,4 | 52/64 | 20.5/25.2 | 30 | 1,2 | 6x2 |
| | 159W | 205 | 1180 | 205 | 298 | 259 | 10,2 | 298 | 8, 1 | 52/64 | 20.5/25.2 | 20 | 0,8 | Split Inserts |
| | 162W | 205 | 1210 | 205 | 304 | 263 | 10,4 | 304 | 8,3 | 54/66 | 21.3/26.0 | 20 | 0,8 | Split Inserts |
| | 110 | 166 | 767 | 166 | 245 | 217 | 8,5 | 245 | 5,0 | 32/40 | 12.6/15.7 | 0 | 0 | 5×2 |
| эггазн | 120 | 192 | 816 | 192 | 250 | 221 | 8,7 | 250 | 6,0 | 32/40 | 12.6/15.7 | 0 | 0 | 5×2 |
| | | | | | | | | | _ | | _ | | | |

SLASH BY GiGi

INTERNATIONAL DISTRIBUTOR LIST /

USA

NW ZIA WORKS dustin_anderson@mac.com

CANADA HIGH OUTPUT SPORTS www.hosportscanada.com

BELGIUM PALMBOOM www.west-site.com

GERMANY ELEMENT SPORTS www.element-sports.de

JAPAN HASCO ENTERPRISES INC. www.hasco.co.jp

NETHERLAND NEWSPORTS www.newsports.nl

UK THE SNOWBOARD ASYLUM www.snowboard-asylum.com

KOREA GTG Enterprise Co., LTD. www.boardkorea.com

AUSTRIA KANOA TRADING www.kanoatrading.at DENMARK/FINLAND/SWEDEN/NORWAY

BB AGENTUR www.bb-agentur.dk

POLAND INTERSURF www.intersurf.pl

GREECE MICROXTREME LTD www.microxtreme.gr

HONGKONG STYLEPLUS LTD. www.styleplus.hk

SWITZERLAND SbG www.slashsnow.com

FRANCE V7 DISTRIBUTION www.slashsnow.com

ITALY FRIENDISTRIBUTION www.friendistribution.it

AUSTRALIA SUPERSPORTS PTY Ltd www.supersports.net.au





PUBLISHER & RESPONSIBLE FOR CONTENT



SbG+ GmbH Christian "GiGi" RÜF

Postfach 0052 6960 Wolfurt-Bahnhof Austria

CONCEPT DESIGN & LAYOUT



TYPEGORILLA BÜRO FÜR GESTALTUNG & KOMMUNIKATION

Colingasse 5 6020 Innsbruck Austria

PHOTOGRAPHY

Mathias Egle kindly supported by Schwaighofer-art

COPY

Ben Gavelda

PRINT Swerakdruck Ges.m.b.H

© SLASH BY GIGI 2019

